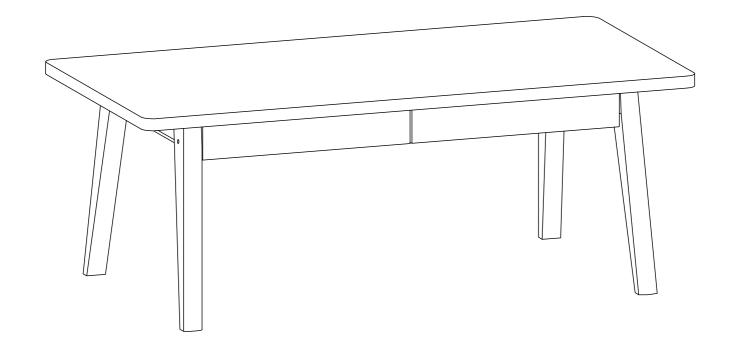
Assembly Instruction

Nice Coffee Table



1200 x 600 x 450

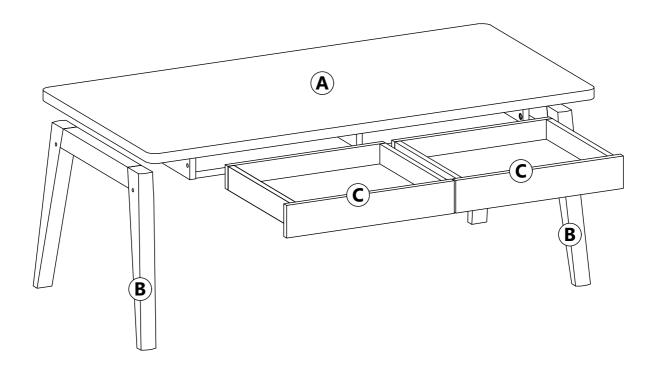



Woodman OÜ

Made in Estonia Mäo, Järvamaa www.woodman.ee support@woodman.ee

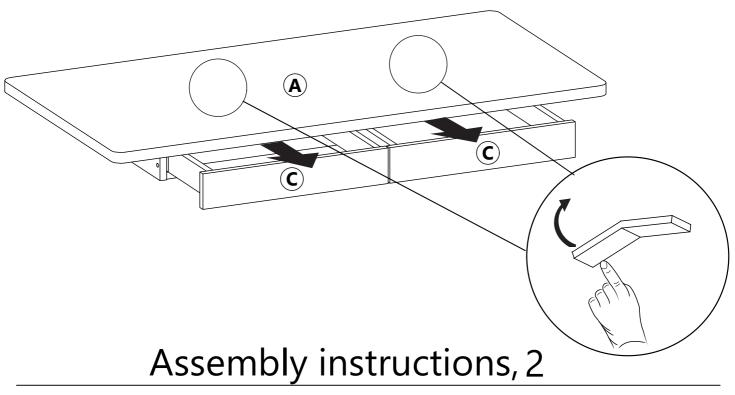
Total material list, hardware

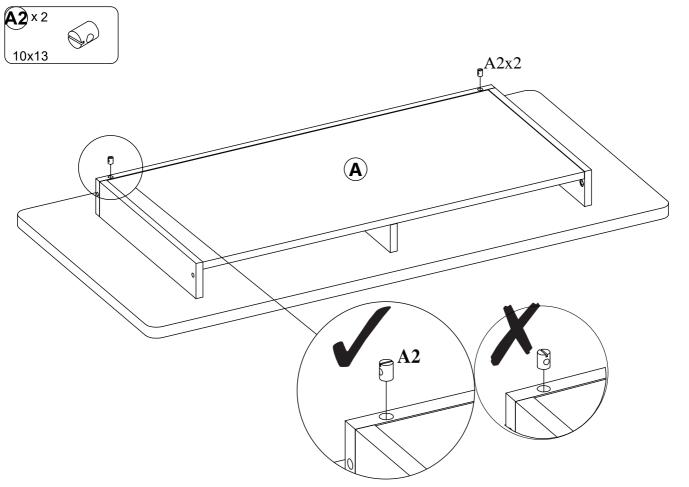




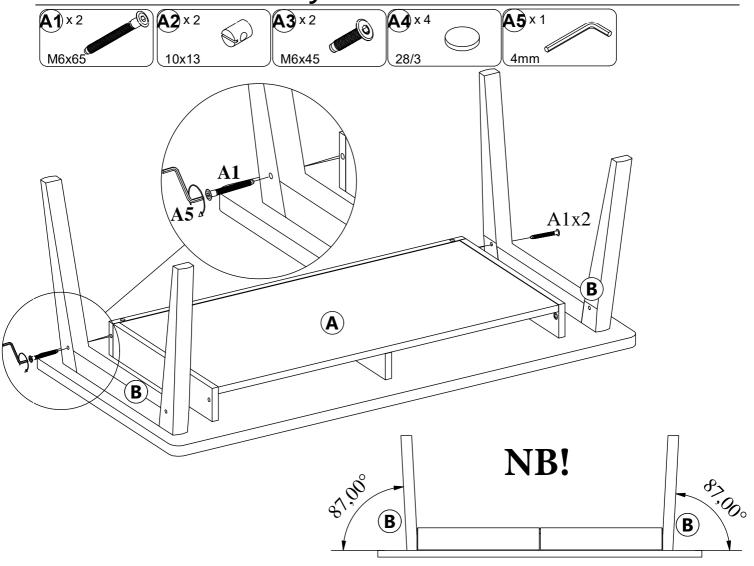


Assembly instructions, 1

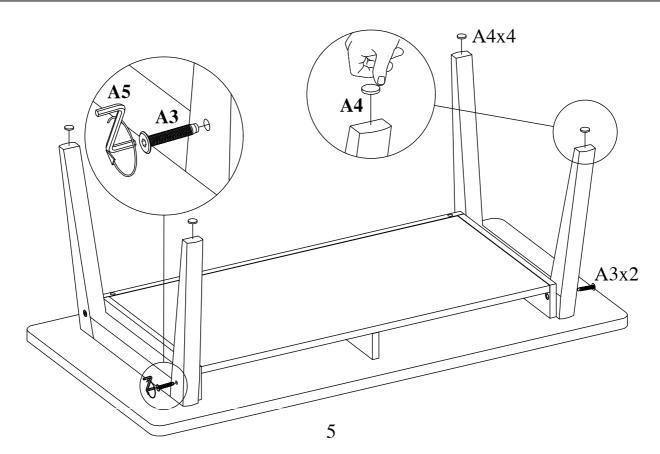





Assembly instructions, 3



Assembly instructions, 4



Assembly instructions, 4



Safety and Care Advice

General care and maintenance

Only clean using a damp cloth and mild detergent, do no use bleach or abrasive cleaners.

From time to time check that there are no loose screws on this unit.

This product should not be discarded with household waste. Take to your local authority waste disposal centre.

Cleaning and care of lacquered surfaces

Regular dusting with a dry cloth will keep your units clean.

Clean marks with a damp cloth.

Do not use abrasive cleaners.

Do not clean with products containing following:

Acetone (e.g nail varnish remover). Ammonia (e.g.bleach) or Sodium hydroxid (e.g. Caustic soda, drain and oven cleaners) .

To remove stubborn stain, wipe over with damp cloth and washing up liquid.

In the event of accidental contact with aggresive cleaners, rinse thoroughly with water. Use place mats to protect the surface from moisture and heat.

Maximum weight limit

Important: Recomended maximum load for each shelf is shown below.